

GLOBAL JOURNAL OF ENGINEERING SCIENCE AND RESEARCHES DISTRIBUTED DENIAL -OF- SERVICE (DDOS) ATTACKS IN CLOUD COMPUTING ENVIRONMENT WITH VULNERABILITY DETECTION

Jaya Naga Laskshmi.Y^{*1} & Koneru Sudhir²

*1&2 Lecturer, Dept. of Computer Science, P.B.Siddhartha College of arts and science, Vijayawada.

ABSTRACT

Cloud Computing has many extent problems and connections, like anticipation rules, execute, belief, and information problems. DDOS could be a multiple host's attacks created at the same time all told network. In cloud setting we have a tendency to can't something found the zombies simply in infrastructure structure as a service (IaaS) clouds. This can be happen by putting in the vulnerable movements in virtual machines. The most aim of the researchers is to research the extent security problems poignant Cloud Systems and also the solutions accessible. It's to construct on attack graph-based analytical models and reconfigurable virtual network-based countermeasures. The implementation of light-weight mirroring-based network intrusion detection agent (NICE-A) on every cloud server is to seizure and analyze cloud traffic.

Keywords- data Cloud Computing, DDOS, network intrusion detection.

I. INTRODUCTION

The main aim of this paper is shield applications opposite to DDOS attacks in cloud computing. Distributed denialof-service (DDOS) attacks position a heavy threat to network protection... Cloud computing may be a general term for all world that involves cathartic hosted services over the web. it's sold on claim, usually by the minute or the hour; it's bouncy -- a user will have the maximum amount or as very little of a service as Even it's AN distinct advantages in terms of service and economical it's prone to threats and malicious activities attacks. There's variety of protecting approaches square measure deployed to mitigate vulnerabilities. The attack graphs square measure engineered and each node denotes doable attacks within the network. The alerts square measure generated whenever scanner discovered vulnerability within the network. The fabric alert is matched to the nodes within the attack graph. Then in line with the recognized attack, a doable measure is applied. This may support of the network administrator to take care of a securable network system. This attack graph in-built solely capable in an exceedingly little scale cloud system. The main target is on deploying this graph primarily based approach for ascendible cloud atmosphere effectively and with competence. It ought to create able to future use security with less prone to attacks.

II. CONTRIBUTIONS

In projected system, during this paper primarily target the Host primarily based IDS (intrusion detection system) solutions square measure needed to be combined and to hide the whole spectrum of IDS within the cloud improvement. Once the offender attacks the server victimization user account the attack analyzer to send the warning to the administrator someone has try and access to different users account to deploy the multiple levels of malware and admin waits most tries so admin blocks for good offender address with the support of attack graph models. Avoiding a compromising virtual machine in cloud atmosphere introducing a point distributed vulnerability detection activity in multiple server clusters, therein NICE-A sporadically scans the server if any vulnerability is gift suggests that it hyperbolic one alert that alert send to the management centre there attack graph begins to construct the attack graph to spot the attack that is hyperbolic by intruders. When detected a specific attack within the management centre created correct step by the network controller.

It arises many blessings that square measure higher security, decrease the chance of cloud system; vulnerable virtual machines avoided, and improved accuracy. A NICE-A sporadically scans vulnerabilities virtual system inside a cloud server to used differing types attack graph models. state of affairs Attack Graph (SAG), and attack correlation





ISSN 2348 - 8034 Impact Factor- 5.070

graph (ACG) then reckoning on the severity of the recognized vulnerability to attack supporting objectives, NICE decide or to not place a virtual machine within the scrutiny State network.

- It provide NICE (Network Intrusion Detection and Countermeasures in virtual network systems) to supported a defense-in-depth intrusion detection framework.
- The malicious behavior detection space has been well explored.
- The projected answer will considerably decrease the cloud system risk from being exploited and abused by internal and external attackers.

III. RELATED WORK

Jian Luo, Kueiming Lo, et.al.in this told that a computer code vulnerability rating approach (SVRA) is planned supported vulnerability info. With the SVRA, the frequencies of CVSS metrics area unit analyzed at completely different times. The equations for each exploitability and impact sub scores area unit given in terms of those frequencies [1]. Dr. S.SaravanaKumar, et.al introduces techniques for detection and dominant flooding and DDOS attacks in Manet. They need most of the issues of wired networks and lots of a lot of owing to their specific features: dynamic topology, restricted resources, lack of central management points. First, we've conferred specific vulnerabilities new surroundings [2]. Sweta Kamat, et.al conferred NICE, that's planned to find and mitigate cooperative attacks at intervals the cloud virtual networking setting. NICE utilizes the attack graph model to conduct attack detection and prediction [3]. Parjanya C.A, prove that that we tend to tend to developed NICE system models and designs to boost security for the system. To decrease the vulnerability attacks by exploitation virtual machines. NICE systems square measure used by varies of organizations to sight the threats [4]. Merajul Haque Farooqui.et.al notices that, DDDID detects and mitigates cooperative attacks at intervals the cloud virtual networking setting. It is a dynamic defensive mechanism based totally computer code package printed networking approach that involved purpose in time intrusion detections Traffic coming up with is completed. Its detection accuracy and quality network [5]. Gorripati chengamma, et.al. Told that we tend to tend to given NICE, that's projected to sight and mitigate helpful attacks at intervals the cloud virtual networking setting [6]. D. Parameswari one, et.al. Discovers that describes regarding Network intrusion detection, that's planned to identify and shared attacks at intervals the cloud virtual networking surroundings. It utilizes the attack graph model to perform attack detection and prediction. It only investigates the network IDS approach to counter zombie alpha attacks. Thus on progress the detection correctness, host-based IDS solutions square measure needed to be incorporated and to cover the whole spectrum of IDS at intervals the cloud methodology. This might be work a lot of work [7]. Mr. Madhusudan S, et.al. Told that. The vulnerability to be prevented and reduced exploitation purpose in time distributed mechanism in multiple server clusters [8]. Tejashree, et.al. Focus vulnerabilities and impacts of the vulnerabilities on the cloud server. One vulnerabilities may cause other vulnerabilities to be exploited equally and finally ends up in security draw back. Thus on beat this drawback, to propose and implement a replacement approach that's used to sight and mitigate compromised machines and provide security with less resource consumption [9]. M. Hari Babu, et.al. Told that the projected system detects and mitigates attacks in cloud virtual setting. This approach concentrates only on DDOS attacks. The projected resolution can considerably trim the danger of the cloud system from being exploited and abused by internal and external attackers. In future researches is performed for various attacks in cloud [10]. Anoop Singhal Ximming Ou. Shows that a degree in time sight ion system is projected to find varied attacks at intervals the cloud. It covers the whole spectrum of Intrusion Detection System and improves the detection accuracy. It'll trim the Distributed Denial-of-Service attacks at intervals the cloud virtual system setting. It'll trim the danger of the cloud system from being exploited and abused by external and internal attackers [11]. C.Kavitha conferred NICE, that is planned to find and mitigate cooperative attacks within the cloud virtual networking surroundings. The planned resolution investigates the way to use the programmability of computer code switches based mostly solutions to enhance the detection accuracy and defeat victim exploitation phases of cooperative attacks [12].





ISSN 2348 – 8034 Impact Factor- 5.070

IV. PRELIMINARIES

This phase we will determine the severity of the alert by dividing them into constant, vulnerable and exploited.

• In order to divided into the below types we compute the average value for every packet utilized the formula.

Packet average value = the individual packet size *100

Total packet size

- Compare this packet average value of every communication with the threshold value.
- Have two types of threshold values. One is the lower bound threshold value which is 0.7 and the second threshold value is the upper bound threshold value which is 3.0. For all the communication,
- Where packet average value < 0.7, we dividing those communications as constant.
- If $(0.7 \le \text{packet average value} \le 3.0)$ we divided those communications as vulnerable.
- The packet average value > 3.0 we classify those communications as exploited.
- Then all the seizure communications are visible along with their classifications.
- Then we determine the risk probability value and the ROI value.
- The Risk probability is computed using the following formula,

Risk probability= 1 – packet average value for every communication.

- Lesser the value of the risk probability lesser will be the vulnerability for that specified communication.
- Then determined the ROI (Return of Investment) value for every communication.
- The ROI is calculated using the formula,



- Consider the total average value for entire communication. That is given by the formula, Overall average value= total no.of all the packets/ (2* no of transfers)
- Then we determined the benefit using the condition .

If (total average value > packet average value) Then,

Benefit = packet avg value - total avg value;

Else

Benefit = packet avg value + total avg value;

• Based on the classification we determined the cost.



12



ISSN 2348 - 8034 Impact Factor- 5.070

If the dividing the particular communication is **"vulnerable"** then it's **Cost=0.3**.

- If the classification of a specific communication is "stable" then we set the cost as 0.1
- The intrusiveness is the packet average value of every communication.
- Then utilizing the benefit, cost and intrusiveness we determine the ROI value for all the communications seizure.
- More the ROI value for a specific communication, the corresponding communication will be a better candidate for countermeasure selection.
- The risk probability, ROI and the severity of alert for all the seizure communications will be given to the network administrator.
- The network admin can execute countermeasure to avoid the creation of zombie virtual machines utilized the above values.

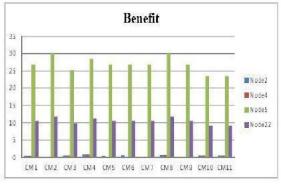


Figure 1: Benefit evaluation chart

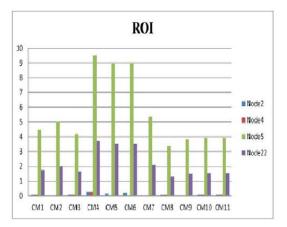


Figure 2: Return of Investment (ROI) chart





ISSN 2348 - 8034 Impact Factor- 5.070

4.1. NICE Models, Mitigation and live Selection:

Threat Model

The attacker's first aim is to abuse prone VMs and compromise them as zombies. Our security model takes into account virtual-network-based attack finding and reconfiguration answer to boost the resiliency to zombie investigation

Attack graph model

An attack graph is also a model tool to performed all come-at-able amount of your time, multi host attack ways in which unit of measurement crucial to understand threats and then to select out correct countermeasures. In associate degree attack graph, every node indicates either precondition or consequence of associate degree exploit. The events are not necessary a jam-packed with life attack as a results of ancient protocol interactions may additionally be used for attack.

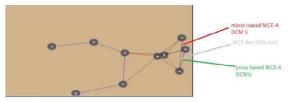


Figure 4: Attack graph model

4.2. Alert Correlation Graph ACG:

AN ACG may be a 3 tuple ACG = (A; E; P), Where: **A** may be a set of mass alerts,

E may be a set of directed edges indicating correlation between 2 alerts,

P is ready of ways in ACG

4.3. Algorithm. Alert_Correlation:

Require: Alert ac, SAG, ACG graph

Step 1: if $(a_c \text{ may be a new alert})$ then Step 2: produce node a_c in ACG Step 3: $n_{1,>}v_c \notin map (a_c)$ Step 4: for all $n2 \notin parent node (n_1)$ do Step 5: produce edge (node n_2 , alert, a_c) Step 6: for all S_i containing a do Step 7: if a is that the last part in set of alerts s_i then Step 8: append a_c to S_i

4.4. VM Protection Model:

The VM protection model of NICE contains of a VM profiler, a security trained worker and a state monitor. The impact score of the vulnerability, as outlined by the CVSS guide supports choose the confidentiality, integrity. And handiness impact of the vulnerability being exploited. Property metric of a VM is set by evaluating incoming and outgoing connections.

14

VM State Supported the knowledge gathered from the network controller, VM states is outlined as below:





- 1. Stable: if doesn't exist any familiar vulnerability on the VM.
- 2. Vulnerable: presence of quite vulnerabilities on a VM, that remains untapped.

3. Exploited: A Minimum of just one vulnerability has been exploited and also the VM is Compromised.

4. Zombie: VM is in restraint of offender.

4.5. Mitigation Strategies:

Subsection, NICE is capable to create the event methods in response to detected alert.

The way to choose Counter Measure:

Measure is nothing however merely blocks the address of the offender and alters this science, so offender cont perform any malicious activity of future. To pick out the simplest measure for a given attack scenario. The algorithmic program starts by choose the be a part of v Alert that appropriate to the alert generated by a NICE-A. At last, SAG and ACG are capable before terminating the algorithmic program.

4.6. Countermeasure selection algorithm: Algorithm . Countermeasure_ choice

Require: Alert, Graph G (E, V), and Counter measure CM

- 1: Let v_{Alert} = supply node of the Alert
- 2: if Distance to _Target (v_{alert}) > threshold then
- 3: Update _ACG
- 4: return
- 5: end if
 6: Let T =Descendant (v_{alert}) U v_{Alert}
- 7: Set probability of target_ node gives the benefit to applied counter measure Pr (valert) =1
- 8: Calculate_ Risk_ Prob all the reachable nodes collected into set (T)
- 9: Let profit [|T|, counter measure |CM|] =0
- 10: for every the applicable counter measure in CM are selected (t \in T) do
- 11: for every $cm \in CM$ do
- 12: if cm. condition (t) then

13: change in probability of target node gives the benefit to applied counter measure $Pr(t) = Pr(t)^{*}(1-cm, effectiveness)$

- 14: Calculate_ Risk_ Prob (Descendant (t))
- 15: profit [t, cm] = delta Pr (target_node).



(C)Global Journal Of Engineering Science And Researches



ISSN 2348 - 8034 Impact Factor- 5.070

- 16: end if
- 17: finish for
- 18: finish for
- 19: Let ROI [|T|, |CM|] = theta
- 20: for every $t \in T$ do
- 21: for every cm \in CM do
- 22: ROI [t, cm] = (Benefit [t, cm])/ (cost.cm+intrusiveness.cm)
- 23: finish for
- 24: finish for
- 25: Update_SAG and Update_ACG
- 26: come Select_ optimum CM (ROI)

Some attainable variety of measure varieties square {measure} given below and opt for appropriate counter measure and applied to the acceptable alert node it's blocked to the offender science address and sight the vulnerability of cloud server.

4.7 Security performance evolution:

Private and public virtual machine area unit concerned SSHD (secure shell protocol daemon and attack graph).

False alarms: zero day attack i.e vulnerability found by offender however it's not discovered by vulnerability scanner.

4.8. System performance:

The performance analysis includes 2 elements. First, security performance analysis. It shows that the mechanism achieves the planning security goals: to stop vulnerable VMs from being compromised and to try and do thus in less intrusive and price effective manner. Second, computer hardware and output performance analysis.

V. CONCLUSION AND FUTURE WORK

This paper describes concerning Network intrusion detection, There is planned to recognized and shared attacks within the cloud virtual networking environments. It utilizes the attack graph model to perform attack detection and prediction. The planned resolution analysis a way to use the programmability of package switch based mostly solutions to develop the detection accuracy and defeat victim exploitation phases of cooperative attack. NICE shows that the planned resolution will perceptible to decrease the danger of the cloud system from being pessimistic and injured by internal and external attackers. This could be analysis any work. It develops the detection exactitude, and defect victim exploitation phases of cooperative attacks. In This paper consider vulnerabilities and impacts of the vulnerabilities on the cloud server. Each technique has its own benefits and downsides. So as to beat this drawback, to propose and implement a replacement approach that is employed to notice and mitigate compromised machines and supply security with less resource consumption.

16





ISSN 2348 - 8034 Impact Factor- 5.070

REFERENCES

- [1] Jian Luo, Kueiming Lo, and Haoran Qu faculty of software system, Tsinghua University, Beijing 100084, China Correspondence ought to be self-addressed to Jian Nilotic language Received fourteen March 2014; Accepted fourteen might 2014; revealed twenty nine might 2014. "A software system Vulnerability Rating Approach supported the Vulnerability Database". Hindawi business enterprise Corporation Journal of maths Volume 2014, Article ID 932397, 9 pages .http://dx.doi.org/10.1155/2014/932397.
- [2] Dr. S.SaravanaKumar, R. SenthilKumar ", Detecting and Preventing DDoS Attacks in Cloud" International Journal of Innovative Research in Computerand Communication Engineering (An ISO 3297: 2007 Certified Organization) Vol. 3, Issue 3, March 2015.
- [3] Sweta Kamat, . Poonam Sinai Kenkre, Shreedhar Niradi□ "Detection of Distributed Denial of Service and Counter Measure Selection Mechanism in Cloud System"□ International Journal of Advanced Research in Computer and Communication Engineering Vol. 5, Issue 2, February 2016.
- [4] Parjanya C.A Prasanna Kumar M. "Advance Secure Multi-Owner knowledge Sharing for Dynamic teams within the Cloud ".International Journal of Advanced analysis in engineering and software system Engineering. Volume 4, Issue 3, March 2014. ISSN: 2277 128X offered on-line at: computer network.ijarcsse.com.
- [5] Merajul Haque Farooqui. Prof. Kemal U. Koche. "A Review on Identity and Access Management for Multitier Cloud Infrastructure by exploitation Kerberos" International Journal on Recent and Innovation Trends in Computing and Communication ISSN: 2321-8169. Volume: three Issue: a pair of 436 – 439.
- [6] Gorripati chengamma, nasana yedukondalu. "Reduce the Vulnerability Attack by exploitation Virtual Network", Volume 3, Issue 2, February 2015. ISSN: 2327782 (Online).
- [7] D. Parameswari one, G. Micheal2, Dr. K. P. Kaliyamurthie3. "Dynamic Protection and Intelligent Intrusion Detection in Virtual Clouds"... ISSN: 2278-9359 (Volume-4, Issue-4).
- [8] Madhusudan S, Srikanth S.P. "Detection of Network Intrusion and step choice in Cloud Systems". OSR Journal of pc Engineering (IOSR-JCE) e-ISSN: 2278-0661, p- ISSN: 2278-8727, Volume 16, Issue 2, Ver. X (Mar-Apr. 2014), PP 84-88 computer network.iosrjournals.org.
- [9] Tejashree A Rahanel, Raksha S Wani2, Gayatri D Kute3, Monika V Deore4. "SECURE ETWORKCOMMUNICATION AND INTRUSION DETECTION IN VIRTUAL MACHINES". IJCSMC, Vol. 4, Issue. 4, April 2015, pg.36 – 40. ISSN 2320–088X.
- [10]M. Hari Babu, Dr. S. Vasundra." DISTRIBUTED INTRUSION DETECTION SYSTEM FOR RESOURCE – affected DEVICES IN NETWORKS", Vol.3 Issue. 7, July-2015, pg. 8-15 ISSN: 2321-8363.
- [11] Anoop Singhal Ximming Ou. "security risk analysis of enterprise networks exploitation probabiolistic attack graph". bureau Interagency Report 7788.
- [12]C.Kavitha1. "Prevention of Vulnerable Virtual Machines against DDOS Attacks within the Cloud"., Volume 2, Issue 2, Apr-May, 2014. ISSN: 2320 8791 (Impact Factor: 1.479).

17

